University of Kentucky

UKnowledge

Library Presentations

University of Kentucky Libraries

4-2023

Library Assessment Dashboard

Julene L. Jones University of Kentucky, julene.jones@uky.edu

Follow this and additional works at: https://uknowledge.uky.edu/libraries_present



Part of the Archival Science Commons

Right click to open a feedback form in a new tab to let us know how this document benefits you.

Repository Citation

Jones, Julene L., "Library Assessment Dashboard" (2023). Library Presentations. 275. https://uknowledge.uky.edu/libraries_present/275

This Presentation is brought to you for free and open access by the University of Kentucky Libraries at UKnowledge. It has been accepted for inclusion in Library Presentations by an authorized administrator of UKnowledge. For more information, please contact UKnowledge@lsv.uky.edu, rs_kbnotifs-acl@uky.edu.



University of Kentucky

From the SelectedWorks of Julene L. Jones

April, 2023

Library Assessment Dashboard

Julene L. Jones, *University of Kentucky*



Library Assessment Dashboard

https://uky.libinsight.com/assess

Live as of

01/2023

From UKL site: About the Libraries / Organization, Mission & Values / Impact & Effectiveness

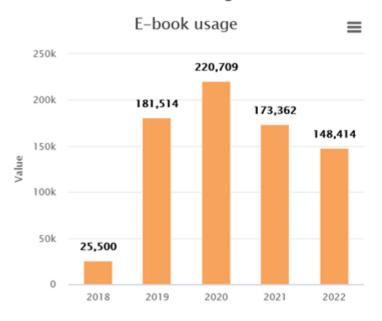


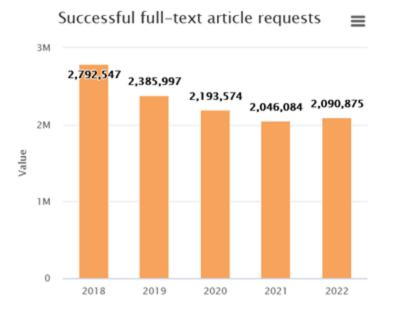
Includes:

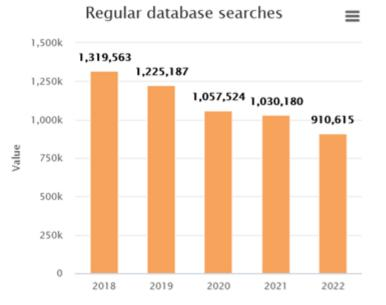
- Initial circulation of materials (i.e., not recalls)
- Primary source materials usage
- ILL transactions
- And shown here, Electronic resources usage



Electronic resources usage









Engagement

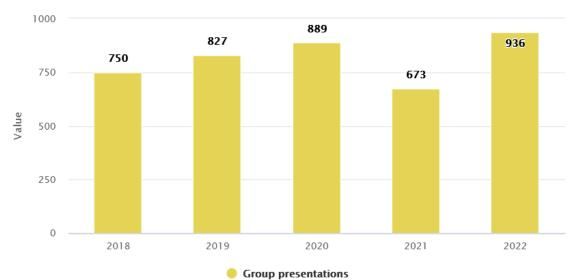
Includes:

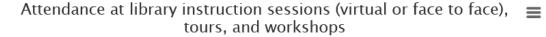
- Library instruction sessions and attendance (shown here)
- Counts of reference transactions & consults
- Social media engagement

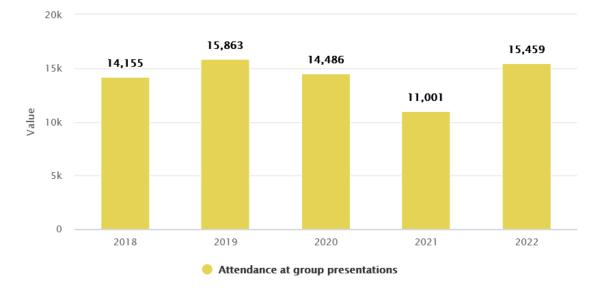


Library instruction sessions (virtual or face to face), tours, and workshops

Count of library instruction sessions (virtual or face to face), tours, \equiv and workshops









Impact

UKnowledge Annual Readership Map (fiscal year)



Includes:

- Information about the Alternative Textbook Grant Program
- Items held in UKnowledge & total download count
- UKL employee scholarly output counts
- 3 maps: ILL transactions, UKnowledge readership (shown here) and Special Collection patron usage by state or country



Acknowledgements

Beth Kraemer Courtney Taulbee Jay-Marie Bravent Jennifer Hootman Rebecca Jude