University of Kentucky

UKnowledge

Entomology Faculty Publications

Entomology

10-14-2021

Irreproducibility in Searches of Scientific Literature: A Comparative Analysis

Gábor Pozsgai

Fujian Agriculture and Forestry University, China

Gábor L. Lövei

Fujian Agriculture and Forestry University, China

Liette Vasseur

Fujian Agriculture and Forestry University, China

Geoff Gurr

Fujian Agriculture and Forestry University, China

Péter Batáry

Agroecology University of Goettingen, Germany

See next page for additional authors

Follow this and additional works at: https://uknowledge.uky.edu/entomology_facpub

Part of the Ecology and Evolutionary Biology Commons, and the Entomology Commons
Right click to open a feedback form in a new tab to let us know how this document benefits you.

Repository Citation

Pozsgai, Gábor; Lövei, Gábor L.; Vasseur, Liette; Gurr, Geoff; Batáry, Péter; Korponai, János; Littlewood, Nick A.; Liu, Jian; Móra, Arnold; Obrycki, John J.; Reynolds, Olivia; Stockan, Jenni A.; VanVolkenburg, Heather; Zhang, Jie; Zhou, Wenwu; and You, Minsheng, "Irreproducibility in Searches of Scientific Literature: A Comparative Analysis" (2021). *Entomology Faculty Publications*. 227. https://uknowledge.uky.edu/entomology_facpub/227

This Article is brought to you for free and open access by the Entomology at UKnowledge. It has been accepted for inclusion in Entomology Faculty Publications by an authorized administrator of UKnowledge. For more information, please contact UKnowledge@lsv.uky.edu.

Irreproducibility in Searches of Scientific Literature: A Comparative Analysis

Digital Object Identifier (DOI)

https://doi.org/10.1002/ece3.8154

Notes/Citation Information

Published in Ecology and Evolution, v. 11, issue 21.

© 2021 The Authors

This is an open access article under the terms of the Creative Commons Attribution License, which permits use, distribution and reproduction in any medium, provided the original work is properly cited.

Authors

Gábor Pozsgai, Gábor L. Lövei, Liette Vasseur, Geoff Gurr, Péter Batáry, János Korponai, Nick A. Littlewood, Jian Liu, Arnold Móra, John J. Obrycki, Olivia Reynolds, Jenni A. Stockan, Heather VanVolkenburg, Jie Zhang, Wenwu Zhou, and Minsheng You

RESEARCH ARTICLE



Check for updates

Irreproducibility in searches of scientific literature: A comparative analysis

Correspondence

Gábor Pozsgai and Minsheng You, State Key Laboratory of Ecological Pest Control for Fujian and Taiwan Crops, Institute of Applied Ecology, Fujian Agriculture and Forestry University, Fuzhou 350002, China. Emails: msyou@fafu.edu.cn, pozsgaig@coleoptera.hu

Funding information

Operational Funds of the 111 Program by the State Administration of Foreign Experts Affaris, PR China, Grant/Award Number: KRA16001A; Operational Funds

Abstract

- Repeatability is the cornerstone of science, and it is particularly important for systematic reviews. However, little is known on how researchers' choice of database, and search platform influence the repeatability of systematic reviews. Here, we aim to unveil how the computer environment and the location where the search was initiated from influence hit results.
- 2. We present a comparative analysis of time-synchronized searches at different institutional locations in the world and evaluate the consistency of hits obtained within each of the search terms using different search platforms.

This is an open access article under the terms of the Creative Commons Attribution License, which permits use, distribution and reproduction in any medium, provided the original work is properly cited.

¹State Key Laboratory of Ecological Pest Control for Fujian and Taiwan Crops, Institute of Applied Ecology, Fujian Agriculture and Forestry University, Fuzhou, China

²Joint International Research Laboratory of Ecological Pest Control, Ministry of Education, Fuzhou, China

³Department of Agroecology, Flakkebjerg Research Centre, Aarhus University, Slagelse, Denmark

⁴UNESCO Chair on Community Sustainability: From Local to Global, Department of Biological Science, Brock University, St. Catharines, ON, Canada

⁵Graham Centre for Agricultural Innovation (Charles Sturt University and NSW Department of Primary Industries), Charles Sturt University, Orange, NSW, Australia

⁶Agroecology, University of Goettingen, Goettingen, Germany

⁷"Lendület" Landscape and Conservation Ecology, Institute of Ecology and Botany, Centre for Ecological Research, Vácrátót, Hungary

⁸Department of Biology, Savaria Campus, Eötvös Loránd University, Szombathely, Hungary

⁹Department of Environmental Sciences, Sapientia Hungarian University of Transylvania, Cluj-Napoca, Romania

¹⁰Department of Water Supply and Sewerage, Faculty of Water Science, National University of Public Service, Baja, Hungary

¹¹Aquatic Ecological Institute, Centre for Ecological Research, Budapest, Hungary

¹²Department of Zoology, University of Cambridge, Cambridge, UK

¹³Department of Rural Land Use, SRUC, Aberdeen, UK

¹⁴Department of Hydrobiology, Institute of Biology, University of Pécs, Pécs, Hungary

¹⁵University of Kentucky, Lexington, USA

¹⁶Cesar, Parkville, VIC, Australia

¹⁷Biosecurity and Food Safety, NSW Department of Primary Industries, Narellan, NSW, Australia

 $^{^{\}rm 18}{\rm Department}$ of Ecological Sciences, The James Hutton Institute, Aberdeen, UK

¹⁹State Key Laboratory of Rice Biology, Key Laboratory of Molecular Biology of Crop Pathogens and Insects, Ministry of Agriculture, Zhejiang University, Hangzhou, China

of the State Key Laboratory by Fujian Provincial Administration of Science and Technology, PR China, Grant/Award Number: KJG18001A; Higher Education Institutional Excellence Programme of the Ministry of Human Capacities in Hungary, Grant/Award Number: 20765-3/2018/FEKUTSTRAT; "Innovation for sustainable and healthy living and environment" thematic programme of the University of Pecs, Grant/Award Number: TUDFO/47138/2019-ITM

- 3. We revealed a large variation among search platforms and showed that PubMed and Scopus returned consistent results to identical search strings from different locations. Google Scholar and Web of Science's Core Collection varied substantially both in the number of returned hits and in the list of individual articles depending on the search location and computing environment. Inconsistency in Web of Science results has most likely emerged from the different licensing packages at different institutions.
- 4. To maintain scientific integrity and consistency, especially in systematic reviews, action is needed from both the scientific community and scientific search platforms to increase search consistency. Researchers are encouraged to report the search location and the databases used for systematic reviews, and database providers should make search algorithms transparent and revise access rules to titles behind paywalls. Additional options for increasing the repeatability and transparency of systematic reviews are storing both search metadata and hit results in open repositories and using Application Programming Interfaces (APIs) to retrieve standardized, machine-readable search metadata.

KEYWORDS

database, evidence synthesis methods, information retrieval, repeatability, reproducibility, search engine, search location

1 | INTRODUCTION

Scientific literature is rapidly expanding (Bornmann & Mutz, 2015), making it impossible to track new discoveries by focusing only on the primary literature (Landhuis, 2016; Pain, 2016). Thus the importance of systematic reviews continues to increase (Gurevitch et al., 2018). Whereas in narrative reviews the literature inclusion/exclusion criteria and the evaluation processes are often ambiguous, and the allocation of the level of importance devoted to individual studies are unclear (Clarke & Horton, 2001), systematic reviews are supposed to be highly transparent and repeatable. These are especially important when the available body of evidence is controversial. With the advent and rapid development of Internet-based databases and search engines (together termed as "search platforms" or "platforms" hereafter), the role of narrative reviews is now being surpassed by new, quantitative methods of evidence synthesis (Garg et al., 2008; loannidis, 2016).

Knowledge synthesis in evidence-based methods is a highly structured process with standard, well-defined steps, for which articulate guidance is available in several fields, including ecology (Pullin & Stewart, 2006) and medical science (Haddaway et al., 2020; Higgins et al., 2019). The two most important principles are universal: transparency and repeatability. During the process, all the steps taken and decisions made have to be documented in detail, which is a crucial condition to repeatability. Repeatability, as a core requirement in these activities, crucially depends on reliable databases (Gusenbauer & Haddaway, 2019).

Large scientific databases and search platforms, such as PubMed, Web of Science and Scopus, are essential in this process. They have been primary electronic search platforms for scientists since 1997 with the inauguration of PubMed (Falagas et al., 2007). Today, nearly all scientists working on various forms of evidence-based synthesis use these platforms to find relevant papers as the basis for further analysis.

An important consideration in the whole process is that the evidence base must be solid: a given search string on the same database/search platform should generate identical results, independent of search locations (i.e. institutional background), provided the searches are running at the same time. If this assumption were violated, it would have serious consequences for the reliability and repeatability of the data and papers selected for a systematic review. Therefore, there is a need to know what variables affect consistency of searches in each database and define which database or engine search is going to be used for obtaining the data to be synthesized.

The most commonly used search platforms, Google Scholar, PubMed, Scopus, and Web of Science, are known to yield different results for the same search strings (Boeker et al., 2013; Gavel & Iselid, 2008; Gusenbauer & Haddaway, 2019). The reasons are simple; PubMed, Scopus, and Web of Science use different background databases, whilst Google Scholar, without having a well-defined background database, uses crawl robots to search sites on the Internet. Yet, knowledge of the consistency within each search platform in relation to the location (i.e. institutional server) where

the search is requested from, software environment, or computer configuration remain surprisingly limited (but see Gusenbauer & Haddaway, 2019 for location consistencies of scientific search platforms and Cooper et al., 2021 for geographic varions in Google search results). Since the search histories of users may be stored in the browsers' cache and considered by the scientific search platforms, repeated and identical searches may result in different outcomes.

During a recent systematic review in ecology, we accidentally discovered that a multilocus search performed on 1 February 2018, using an identical search string in Web of Science Core Collection, produced radically different number of hits at different institutions at Hangzhou and Fuzhou, in China and in Denmark (2,394, 1,571, and 7,447, respectively). This triggered us to systematically explore this issue.

Since there is no known study comparing the consistency of returned papers over successive identical searches using several platforms in one machine, we examined the way databases and search engines deliver results and decided to systematically explore the inconsistencies found. Our study aimed to evaluate the consistency of search platforms by comparing the outcomes from identical search strings run on different computers in twelve localities across the world, with various software backgrounds.

To investigate the repeatability of scientific searches in four of the major databases and search engines, Web of Science, Scopus, PubMed, and Google Scholar, we generated search strings with ecological terms and two complexity levels, ran standardized searches from various institutions in the world, within a limited timeframe, and tested within-platform discrepancies in hit results.

2 | MATERIALS AND METHODS

2.1 | Queried databases

Three major scientific search platforms, PubMed, Scopus, and Web of Science, and Google Scholar, were used in this study. Although Google Scholar is markedly different from the other three traditionally used platforms, both in business politics and search methods (Falagas et al., 2007; Jacsó, 2008), the increasing use of this search engine (Haddaway et al., 2015) justifies its inclusion in the study. In this manuscript, we are using the term "search platforms" to include all PubMed and Scopus which operate on a single database, Web of Science, which is a collection of databases, and Google Scholar which has no database. The main differences between these platforms are discussed below and have also been catalogued and reviewed by Falagas et al. (2007).

PubMed (https://www.ncbi.nlm.nih.gov/pubmed) is a freely available scientific database, focusing mostly on biomedical literature, which holds ca. 30 million citations covering a variety of aspects of life sciences (https://pubmed.ncbi.nlm.nih.gov/about/, accessed 15/11/2020). It was developed and is being maintained by the National Center for Biotechnology Information.

Scopus, is a database, currently owned by the Elsevier group. It contains bibliographic data of over 1.4 billion publications dating back to 1970. It indexes ca. 70 million items and 22,800 journals from over 5,000 publishers (https://www.elsevier.com/solutions/scopus/how-scopus-works/content, accessed: 15/11/2020).

Web of Science (https://webofknowledge.com) is the oldest scientific search platform, owned by the Clarivate Analytics (previously Thomson Reuters). Web of Science, running under its current name since 1997, is the successor of the first scientific citation database, the Current Contents/Science Citation Index, which was launched in 1964. Currently it consists of several databases, including Zoological Records, CABI Abstracts, and a number of other, formerly independent ones. It indexes 34,586 journals, books, and proceedings, and, as of the last update, on 15/11/2020, it covers 174 million records altogether and over 79 million in its Core Collection (https://clarivate.libguides.com/webofscienceplatform/coverage). Although in this study we queried only the Core Collection, the search system is unlikely to work differently for the other components of Web of Science. Therefore, we refer only to "Web of Science" as an inclusive term throughout the article.

Google Scholar (https://scholar.google.com) is a free online tool, the sub-site of the search corporation Google Inc., which is particularly designed for scholarly searches. Instead of having a background database, Google Scholar uses a search engine with "crawler robots" to find relevant result on the World Wide Web. Whilst Google Scholar has been often criticized for not sharing its search algorithms, for its untraceable way of ordering search hits and for the inclusion of material from non-scholarly sources in its research hits (Jacsó, 2005, 2008; Noruzi, 2005), it has been playing an increasing role in daily lives of scientists since its launch in 2004 (Haddaway et al., 2015; Halevi et al., 2017). It is also estimated to include 160 million individual scientific publications in 2014 (Orduna-Malea et al., 2015), providing a high coverage in several scientific areas (Larsen & von Ins, 2010 and references therein). It is also the fastest growing resource for scientific literature (Gusenbauer, 2019). Its usefulness, however, for systematic reviews and meta-analyses has been debated (Boeker et al., 2013; Jacsó, 2005, 2008).

2.2 | Web searches

In our pilot search, we queried Google Scholar with the keyword expression "systematic review" AND "ecology" on 7 November 2018, from a server based in Hong Kong, to investigate researchers' attitude to report information valuable for repeatability. Sites were restricted to sciencemag.org, nature.com, and wiley.com. Hits were sorted from the newly published to older, and the twenty first papers were examined (Appendix S1). We confirmed whether papers were using multiple search platforms and whether the exact time (by day) and location of the search were reported.

In order to investigate the repeatability of scientific searches in the four major search platforms, we generated keyword expressions (search strings) with two complexity levels using keywords timeframe

that focused on an ecological topic and ran standardized searches from various institutions in the world (see below), all within a limited

Simple search strings contained only one main key phrase, without using logical (Boolean) operators, whereas complex ones contained both inclusion and exclusion criteria for additional, related, keywords and key phrases (i.e. two-word expressions within quotation marks). In complex search strings, Boolean operators were also used. The simple keyword was "ecosystem services" while the complex one was "ecosystem service" AND "promoting" AND "crop" NOT "livestock". Search language was set to English in every case, and only titles, abstracts, and keywords were searched. Since there is no option in Google Scholar to limit the search to titles, keywords, and abstracts, we used the default search in this case. Since different search platforms use slightly different expressions for the same query, exact search term formats were generated for each search (Table 1).

Searches were conducted on one or two machines at each of the 12 institutions in Australia, Canada, China, Denmark, Germany, Hungary, UK, and the USA (Appendix S2), using three commonly used browsers (Mozilla Firefox, Internet Explorer, and Google Chrome). Searches were run manually (i.e. no APIs were used) according to strict protocols, which allowed standardization of search date, exact search term for every run, and the data recording procedure. Not all platforms were queried from every location: Google products are not available in China, and Scopus was not available at some institutions (Appendix S2). The original version of the protocol is provided in Appendix S3. The first run was conducted at 11:00 Australian Eastern Standard Time (01:00 GMT) on 13 April 2018 and the last search run at 18:16, Eastern Daylight Time (22:16 GMT, 13 April 2018). After each search run, the number of hits was recorded, and the bibliographic data of the first 20 articles were extracted and saved in a file format that the website offered (.csv,.txt). Once search combinations were completed, the browsers' cache was emptied, to make sure the testers' previous searches did not influence the results, and the process was repeated. At four locations (Flakkebjerg, Denmark; Fuzhou, China; St. Catharines, Canada; Orange, Australia), the searches were also repeated on two different computers. This resulted in 228, 132, 228, and 144 search runs for Web of Science, Scopus, PubMed, and Google Scholar, respectively.

TABLE 1 Search strings for each keyword complexity and topic, adjusted according to the search platform

Platform	Complex search string	Simple search string
GScholar	"ecosystem service" + "promoting" + "crop" - "livestock"	"ecosystem services"
PubMed	"ecosystem service"[Title/Abstract] AND "promoting" AND "crop"[Title/Abstract] NOT "livestock"[Title/Abstract] AND "english"[Language]	"ecosystem services"[Title/ Abstract] AND "english"[Language]
Scopus	TITLE-ABS-KEY ("ecosystem service" AND "promoting" AND "crop" AND NOT "livestock") AND (LIMIT-TO (LANGUAGE, "English"))	TITLE-ABS-KEY ("ecosystem services") AND (LIMIT-TO (LANGUAGE, "English"))
WoS	TS = ("ecosystem service" AND "promoting" AND "crop" NOT "livestock")	TS = ("ecosystem services")

Results were collected from each contributor, and bibliographic information was automatically extracted from the identically structured saved files using a loop in the R statistical software (R Core Team, 2012) and stored in a standardized MySQL database, allowing unique publications to be distinguished. If unique identifiers for individual articles were missing, authors, titles, or the combination of these were searched for, and uniqueness was double checked across the entire dataset. Saved data files with nonstandard structures were dealt with manually. All data cleaning and manipulations were done by R.

2.3 | Statistical analysis

To investigate how consistent the number of resulting hits from each search string was for each of the search platforms, average absolute deviation (AAD, i.e. the absolute value of the difference of the actual value and the mean) was calculated and expressed as a proportion of the mean of each group ('average absolute deviation proportion', AADP, i.e. search term complexity, and search platform). AADP was calculated using the equation:

$$AADP = \frac{\left| e - \hat{e}_{gr} \right|}{\hat{e}_{gr}},$$

where e was the number of hits from one particular search and \hat{e}_{gr} was the mean number of hits of pooled numbers from one topic and search term complexity combination and one search platform (e.g. complex ecological search expression queried using Scopus). This grouping was necessary because the number of hits substantially differed depending on these three factors. Since the aim of the study was not to compare the efficiency of different search platforms, this grouping did not interfere with our analysis.

The normality of the data and their homoscedasticity were tested using Kolmogorov-Smirnoff test and the Breusch Pagan test, respectively. These tests confirmed that the distribution of AADPs did not follow normal distribution and neither were the variances of the residuals homogenous within each group. Indeed, the high number of zeroes resulted in a zero-inflated, an unbalanced beta

distribution, as suggested by the *descdist()* function in the *fitdistrplus* R package (Delignette-Muller & Dutang, 2015), in the R programming environment (R Core Team, 2012).

AADP is expected to be zero in cases when search platforms consistently give the same number of hits within groups, regardless where the search is initiated from, browser used, or whether the cache was emptied or not. Therefore, one-sided Wilcoxon signed rank tests were performed for the AADP values for each search platform within each group to test if they were significantly different from zero.

To address non-normality, unequal variances and to control Type I error, the non-parametric, Welch-James's statistic with Approximate Degrees of Freedom (Welch ADF) was used to investigate the differences between search platform consistencies and to select the most influential factors driving these differences. This robust estimator uses trimmed means and Winsorized variances to avoid biases derived from heteroscedasticity. Bootstrapping was used to calculate empirical p-values both for between group and pairwise comparisons (Keselman et al., 2008), with the help of *WelchADF* R package (Villacorta, 2018).

Additionally, average similarities of the first 20 papers within each of the search platform-keyword complexity groups were calculated based on binary matrices, in which rows corresponded to search runs from various institutions and computers, whilst columns contained individual papers (thus lines representing individual 'paper communities'). Due to its suitability for using binary data (Boyce & Ellison, 2001), Jaccard distance measures were applied for dissimilarity calculations and a matrix of pairwise distances of separate search runs was created. Distance-based redundancy analysis (dbRDA, capscale() function) was used with the same distance matrix to ordinate the resultant article collections in each search topickeyword complexity group. Convex hulls of the points resulted from this ordination were then delimited for each search platform, and their areas were calculated. Since similarities between article collections resulted from searches with a platform giving consistently the same hits, regardless of search location, browser used, and cache content, should always be zero, the ideal size of these hulls would be also zero. Multivariate analysis was conducted using the vegan (Oksanen et al., 2010) R package.

3 | RESULTS

Of the twenty selected systematic reviews in our pilot search, nine queried only Web of Science (potentially including its "sister databases") to find relevant publications. Only two reported the date when the search was performed, and none reported the search location/institutional server.

Our time-synchronized, cross-institution, and multilocation search exercise resulted in a large variation in the number of hits obtained using any of the search terms. Google Scholar generally yielded a greater number of hits than any other databases for all the locations (Table 2).

The average absolute deviation proportions (AADP, see Materials and Methods) of every database and search engine, except Scopus, significantly deviated from the ideal of zero (Table 3). PubMed and Web of Science were updated during the search window, at 17:00 GMT and 19:00 GMT, respectively. When the results from these platforms were split into two groups, before and after the time of the daily update, none of the AADPs from PubMed searches significantly differed from zero. In contrast, the results from Web of Science searches consistently showed a statistically significant deviation, indicating inconsistency in the number of returned hits by search location or host institution.

The WelchADF test revealed significant differences in AADPs among groups (92.45% variance explained), with search platforms being the most important explanatory variable. Keyword complexity, platform, and their interacting effect were also significant predictors. The effect of browsers used was not significant, either alone or as a covariate of search platform choice. Emptying cache had no significant effect, either alone or as a covariant (Figure 1, Table 4, Appendix S4 and S5). Though not being a significant predictor overall, both browser and cache tended to influence the Google Scholar results. None of these influenced the search platforms with a background database. There were no differences in search results when Web of Science, PubMed, and Scopus were used on different machines at the same location, but Google Scholar sometimes produced different results.

The multivariate analysis run on the first twenty papers collected from each search revealed significant differences among the search platforms (dbRDA, bootstrapped p-value = .01) but did not show a significant influence on browser choice or cache state. Areas of convex hulls defined by these 'paper-communities' (see Methods) of the first twenty hits were zero for Scopus and for complex keyword searches in PubMed and Web of Science. Convex hull areas were the largest for Google Scholar (322.24, 491.90 for simple and complex keywords, respectively) and low (8.82) for simple keyword searches in Web of Science. When PubMed and Web of Science datasets were split by their update time, hulls for both PubMed subsets became zero but remained greater than zero for Web of Science. Jaccard distances showed a similar pattern; they were zero for Scopus, indicating no difference between the first twenty papers, and deviated from zero for all other platforms (Figure 2). After correcting for the database update, only Web of Science and Google Scholar hulls remained significantly greater than zero.

4 | DISCUSSION

Here, we identified a shortcoming of scientific search platforms that can decrease the transparency and repeatability of the synthesis of quantitative evidence synthesis relying on database searches. This has a broad importance in the repeatability of systematic reviews and the reliability of the conclusions drawn.

Significant differences were evident in search platform consistency in terms of both the number of hits (the size of the body of available evidence) and its composition when identical search

TABLE 2 Comparison of the mean numbers of hits (SD) resulting from simple versus complex search strings in the fields of ecology and medicine using different search platforms, different browsers, and cache handling

			Number of hits of search strings in thousands	
Platform	Browser	Cache	Simple	Complex
Google Scholar	Chrome	Full	1,157.188 ± 991.840	2.069 ± 1.663
		Cleaned	$871.186 \pm 1,065.303$	1.595 ± 1.699
	Internet	Full	$1,077.496 \pm 1,018.818$	1.945 ± 1.685
	Explorer	Cleaned	862.614 ± 1,054.802	1.595 ± 1.699
	Firefox	Full	905.849 ± 1,026.956	1.945 ± 1.684
		Cleaned	$985.978 \pm 1,036.853$	1.816 ± 1.693
PubMed	Chrome	Full	2.881 ± 0.001	0.006 ± 0
		Cleaned	2.881 ± 0.001	0.006 ± 0
	Internet	Full	2.881 ± 0.001	0.006 ± 0
	Explorer	Cleaned	2.881 ± 0.001	0.006 ± 0
	Firefox	Full	2.881 ± 0.001	0.006 ± 0
		Cleaned	2.881 ± 0.001	0.006 ± 0
Scopus	Chrome	Full	19.912 ± 0	0.078 ± 0
		Cleaned	19.912 ± 0	0.078 ± 0
	Internet Explorer	Full	19.912 ± 0	0.078 ± 0
		Cleaned	19.912 ± 0	0.078 ± 0
	Firefox	Full	19.912 ± 0	0.078 ± 0
		Cleaned	19.912 ± 0	0.078 ± 0
Web of Science	Chrome	Full	17.295 ± 1.214	15 ± 0
		Cleaned	17.561 ± 0.798	15 ± 0
	Internet	Full	17.642 ± 0.740	15 ± 0
	Explorer	Cleaned	17.587 ± 0.832	15 ± 0
	Firefox	Full	17.492 ± 0.967	14.9 ± 0.49
		Cleaned	17.370 ± 0.978	14.8 ± 0.55

TABLE 3 Mean and standard deviations of recorded average absolute deviation proportions (AADP) for each investigated search platforms, separated by search topic and search expression complexity

Keyword Complexity	GScholar	PubMed	Scopus	WoS
Complex	85.319 ± 9.426	0.000 ± 0.000	0.000 ± 0.000	0.629 ± 1.964
Simple	98.107 ± 4.063	0.035 ± 0.000	0.000 ± 0.000	4.009 ± 3.459

Note: Values are shown in percentage.

terms were queried from different institutions at different locations. We found that PubMed and Scopus had high consistencies, whilst Google Scholar and Web of Science were not consistent in the number of hits they returned. Google Scholar provided the greatest number of hits for every search but was the least consistent, though the composition of the evidence collected, characterized by the first twenty papers it returned, was relatively consistent. Web of Science also showed similarly low consistency in terms of numbers of hits returned from identical searches initiated from different locations/host institutions. Hit numbers and the returned list of articles from Scopus searches were consistent. PubMed varied in hit numbers and had great dissimilarities among the returned sets of papers, especially in those related to more general searches that necessarily had more hits. These dissimilarities were likely due to a database update that happened during our search exercise. Indeed, data showed that

six papers for the simple ecology terms were added to the database during the course of this worldwide exercise. Since the papers listed were ordered according to their time of inclusion in the dataset, the first 20 collected papers would greatly differ and especially the larger values in the newly added articles can cause a disproportionally large effect on the similarity of the 20 collected papers. Once the differences before and after database update were accounted for, PubMed showed no deviation either in the number of returned papers or the list of the first 20 listed papers. A similar change in the dataset happened with Web of Science during our search, but differences remained even after correcting for the update. This suggests that discrepancies were caused by other sources, such as institute's location where the search was initiated from, which, in turn, suggests that differences in the institutional licenses to Web of Science-related services may cause experienced discrepancies

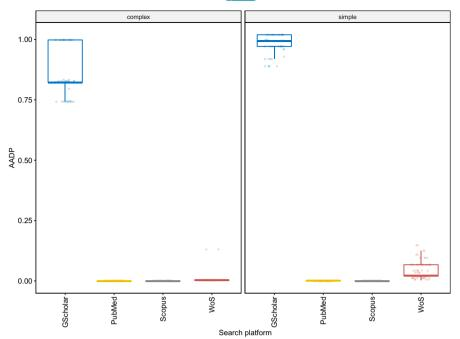


FIGURE 1 Boxplots showing average absolute deviation proportions (AADP) of hit numbers, grouped by searched platforms, and separated by keyword complexity (complex, simple). Median AADPs are indicated with a thick black line. Google Scholar is abbreviated as GScholar

	WJ	Numerator	Denominator	
	statistics	DF	DF	p-value
Search platform	78,828.74	3	60.29	<.001
Keyword complexity	69.86	1	28.7	<.001
Browser	0.01	2	19.46	.988
Cache	0.03	1	28.7	.841
Search platform:Keyword complexity	76,191.75	3	60.29	<.001
Search platform:Browser	0.20	6	49.08	.977
Keyword complexity:Browser	0.00	2	19.46	1.000
Search platform:Cache	0.62	3	60.29	.556
Keyword complexity:Cache	0.09	1	28.7	.743
Browser:Cache	0.07	2	19.46	.915
Search platform:Keyword complexity:Browser	0.19	6	49.08	.974
Search platform:Keyword complexity:Cache	0.65	3	60.29	.547
Search platform:Browser:Cache	0.13	6	49.08	.992
Keyword complexity:Browser:Cache	0.03	2	19.46	.972
Search platform:Keyword complexity:Browser:Cache	0.11	6	49.08	.995

TABLE 4 The results of the Welch-James's statistic with Approximate Degrees of Freedom

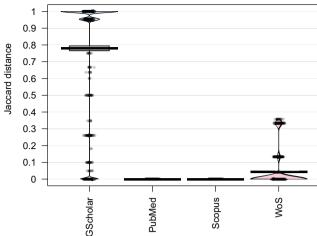
Note: Significant (p < .05) relationships are highlighted with bold font.

in search results. Indeed, even the "Core Collection" of Web of Science, which we queried in our study, consists of several databases that may fall under different licenses in institutional subscriptions (Gusenbauer & Haddaway, 2019; Liu, 2019). On the other hand, Google Scholar is likely to be similar to the main Google search in its geographical dependencies when providing search result (Cooper et al., 2021). Overall, in our tests, Scopus and PubMed proved to be the most consistent databases, and Web of Science and Google Scholar produced less consistent results.

Although we could not thoroughly decipher the influence of browser or cache on the search results, there was an indication that these factors only affected Google Scholar outcomes. Google Scholar is known to optimize search hits according to the search history of its users; thus, even the differences between browsers are likely to be the results of participants' previous browser use and, therefore, different cache contents in different browsers.

While the disadvantages of the inconsistencies in Google Scholar search results have been repeatedly illustrated (Jacsó, 2005, 2008),





simple

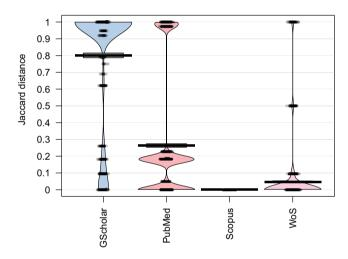


FIGURE 2 Pirate plots showing the average similarities of the first twenty papers within each search platform-keyword complexity group, for each search platform. Similarities were calculated based on binary matrices, using Jaccard distances. Median similarities are indicated with a thick black line, and grey circles are the data points. The outline of the diagram indicates the distribution of the data. Google Scholar is abbreviated as GScholar

the similar behavior from Web of Science has only recently been reported (Gusenbauer & Haddaway, 2019) but in neither case was the variability estimated nor were the potential solutions we present below discussed. Given the widespread use of Web of Science, neglecting this discrepancy can mislead scientists when drawing conclusions from their evidence synthesis, when the body of evidence was collected by Web of Science searches alone. The use of only one database is generally discouraged (Higgins et al., 2019), and, although some authors mainly target Google Scholar-based reviews (Haddaway et al., 2015; Jacsó, 2008), it is clear here that relying on Web of Science alone, or another single source, may lead to missing data or can make data-synthesis studies irreproducible. Despite the recommendations to use multiple sources for such studies (see the

PRISMA statement (Moher et al., 2009)), our rapid pilot search of 20 recent systematic reviews in leading journals showed that eight papers used only Web of Science (Appendix S1). Considering the concerns that using inadequate databases/search engines makes systematic reviews unreliable, it may be good for authors to clearly justify their search platform choice.

To improve the replicability of a systematic review we suggest the following points:

- 1. Researchers conducting systematic reviews should be aware of this problem and be explicit about the methodology they use to ensure sufficient consistency and repeatability (Rethlefsen et al., 2021). A detailed description should include the search platform used, the exact database used if search platform covers multiple databases, search date and time, the exact search strings, as well as whether the same search was replicated by more than one person. The locality/institution network from which the search was conducted should also be reported, preferably along with the IP address of the computer the queries were initiated from. Since even Web of Science's Core Collection consists of several sister databases, the precise reporting of the queried database should become common practice (Liu, 2019). The exact time of the search or the time window of the guery are also essential. The holdings of databases, however, are not constant, historical records can be added over time, and, therefore, gueries even within a clearly limited time period can deliver different result sets. Thus, reporting the time window of the queries can provide only a partial solution.
- 2. The use of adequate search platforms for a particular task should be an important consideration. All of the large platforms have different strengths; Google Scholar searches grey literature, Web of Science has the largest (combined) dataset, and, as our study confirmed, that Scopus and PubMed are the most consistent. Moreover, some databases may be more suitable for collecting information on a particular topic or have a greater historical coverage than others (Falagas et al., 2007). In some countries, local search engines/databases may perform well for multiple criteria (e.g. Nuñez & Amano, 2021).
- 3. Peer reviewers and journal editors have an important role in safeguarding the repeatability reviews by enforcing precise reporting according to already established criteria.
- 4. Providers of scientific search platforms should consider opening their search code and relaxing their paywalls to make the full list of references resulted from a search publicly available (Shotton, 2018), thus contributing to search transparency and, hence, scientific repeatability. Particularly Web of Science, as probably the most commonly used search platform, should act on making its search hits equally reachable to all users and, rather than a priori filtering them according to the institutions' paywall, restrict access only after the primary result set has been provided to the user.
- 5. Since Google Scholar has been criticized by the scientific community for the obscurity of its search algorithms (van Dijck, 2010), it

could increase transparency in this regard to allow researchers to understand how the hit results are generated and how these are ordered. We acknowledge the business imperative but the need for research rigor is an important public good and facilitating this would enhance social license.

- 6. Providing well-documented, standard application programming interfaces (APIs) would be greatly beneficial for researchers. These APIs could generate unique identifiers for searches and combine search term, result list, search time and location, and additional metadata (e.g. computing environment). Using an API for standardized searches would be particularly beneficial for searches using Google Scholar that shows a strong dependence on the computing environment. Although this solution could control for a great deal of variation derived mostly from computing background and would be able to keep detailed records on the metadata of the searches, it also brings up novel challenges. Firstly, APIs are admittedly more complex in terms of functionality and also in their use (which often needs some programming knowledge) than simple web interfaces. These may discourage users. Moreover, collecting detailed data about search locations, or even computing environment, raises both security and privacy concerns. Finally, storing individual searches along with the necessary metadata may be resource heavy, which is likely to increase maintenance costs, and therefore the subscription fees, of these services.
- 7. Alternatively, systematic review authors could deposit full list of their retrieved papers in open repositories as it is often done with raw data in many research areas. Alongside of these search outputs, metadata in a standard (machine readable) format about the search environment could be saved and deposited in these repositories. Web of Science, for instance, allows users to save search histories in *.wos files which, beside the search term, contain the exact queried databases. More studies are needed to confirm if using restricted databases provides a higher consistency in hit results among institutions.

Despite the limited number of institutions that participated in this exercise, with an overrepresentation of European locations, and the lack of contribution from African, South American, and other Asian countries, we found, even within the European countries, variation among the numbers of search hits. This suggests that adding more countries would have led to even greater variability in the resulting datasets. It could be valuable to test a wider range of search platforms and subjects to gain further understanding of the level of reliability of various systems and test their strengths and weaknesses.

Should the above steps towards ensuring repeatability not happen, the criticism of systematic reviews will grow (loannidis, 2016) and the power of this approach to handle contentious issues with a reliable evidence base (Higgins et al., 2019) may be eroded. The appearance of automatically generated systematic reviews, relying on artificial intelligence (Beller et al., 2018) are likely to exacerbate the problem. Although repeatable searches will not solve all the current

systematic review problems, such as poor reporting of the methods or other transparency issues, they are an important step to make systematic review repeatable and thus synthetize scientific knowledge objectively.

We conclude that in order to ensure repeatability of scientific searches, search platforms, particularly those pertinent for systematic reviews, should collaborate with researchers. Since raw data input can significantly influence the output of a study and, in the age of big data, studies on published results are becoming more common, an unbiased and timely way of data extraction is needed, for example through automatized APIs. At present, updating systematic reviews using precisely repeated methodology is problematic (Garner et al., 2016); hence a clear decision map on the advantages and disadvantages of particular databases and search engines should be drawn to ensure the integrity of publication-based studies.

ACKNOWLEDGEMENTS

The authors thank Mei Ling Huang (Brock University, St. Catharines, Canada) for her comments on the statistical analysis. This work is supported by a grant of "111 project" in China. G.P. is supported by a postdoctoral fellowship by the State Key Laboratory of Ecological Pest Control for Fujian and Taiwan Crops, and A.M. by the grants #20765-3/2018/FEKUTSTRAT and #TUDFO/47138/2019-ITM.

CONFLICT OF INTEREST

The authors declare no conflict of interest.

AUTHOR CONTRIBUTIONS

Gabor Pozsgai: Conceptualization (lead); Data curation (lead); Formal analysis (lead); Investigation (lead); Methodology (lead); Project administration (equal); Software (lead); Validation (lead); Visualization (lead); Writing-original draft (lead); Writing-review & editing (lead). Gabor L. Lövei: Conceptualization (equal); Data curation (supporting); Investigation (equal); Methodology (equal); Project administration (equal); Resources (equal); Supervision (lead); Validation (equal); Writing-review & editing (lead). Liette Vasseur: Data curation (supporting); Formal analysis (supporting); Investigation (equal); Methodology (equal); Project administration (equal); Resources (equal); Supervision (equal); Validation (equal); Writing-review & editing (equal). Geoff Gurr: Conceptualization (equal); Data curation (supporting); Investigation (equal); Resources (lead); Software (equal); Supervision (equal); Validation (equal); Writing-review & editing (equal). Péter Batáry: Data curation (supporting); Investigation (supporting); Methodology (supporting); Resources (supporting); Validation (supporting); Writing-review & editing (equal). Janos Korponai: Data curation (supporting); Investigation (supporting); Methodology (supporting); Resources (supporting); Validation (supporting); Writing-review & editing (supporting). Nick A. Littlewood: Data curation (supporting); Investigation (supporting); Resources (supporting); Validation (supporting); Writing-review & editing (supporting). Jian Liu: Data curation (supporting); Investigation (supporting); Resources (supporting); Validation (supporting); Writing-review & editing (supporting). Arnold Móra: Data curation (supporting);

14667

Bornmann, L., & Mutz, R. (2015). Growth rates of modern science: A bibliometric analysis based on the number of publications and cited references. Journal of the Association for Information Science and

Technology, 66(11), 2215-2222. https://doi.org/10.1002/asi.23329

Boyce, R. L., & Ellison, P. C. (2001). Choosing the best similarity index when performing fuzzy set ordination on binary data. *Journal of Vegetation Science*, 12(5), 711–720. https://doi.org/10.2307/3236912

- Clarke, M., & Horton, R. (2001). Bringing it all together: Lancet-Cochrane collaborate on systematic reviews. *The Lancet*, *357*(9270), 1728. https://doi.org/10.1016/S0140-6736(00)04934-5
- Cooper, C., Lorenc, T., & Schauberger, U. (2021). What you see depends on where you sit: The effect of geographical location on websearching for systematic reviews: A case study. *Research Synthesis Methods*, 12(4), 557–570. https://doi.org/10.1002/jrsm.1485
- Delignette-Muller, M. L., & Dutang, C. (2015). fitdistrplus: An R package for fitting distributions. *Journal of Statistical Software*, 64(4), 1–34.
- Falagas, M. E., Pitsouni, E. I., Malietzis, G. A., & Pappas, G. (2007). Comparison of PubMed, Scopus, Web of Science, and Google Scholar: Strengths and weaknesses. The FASEB Journal, 22(2), 338-342. https://doi.org/10.1096/fj.07-9492LSF
- Garg, A. X., Hackam, D., & Tonelli, M. (2008). Systematic review and meta-analysis: When one study is just not enough. *Clinical Journal* of the American Society of Nephrology, 3(1), 253–260. https://doi. org/10.2215/CJN.01430307
- Garner, P., Hopewell, S., Chandler, J., MacLehose, H., Schünemann, H. J., Akl, E. A., Beyene, J., Chang, S., Churchill, R., Dearness, K., Guyatt, G., Lefebvre, C., Liles, B., Marshall, R., Martínez García, L., Mavergames, C., Nasser, M., Qaseem, A., Sampson, M., ... Wilson, E. C. (2016). When and how to update systematic reviews: Consensus and checklist. BMJ (Online), 354, 1-10. https://doi.org/10.1136/bmj. i3507
- Gavel, Y., & Iselid, L. (2008). Web of Science and Scopus: A journal title overlap study. *Online Information Review*, 32(1), 8–21. https://doi.org/10.1108/14684520810865958
- Gurevitch, J., Koricheva, J., Nakagawa, S., & Stewart, G. (2018). Metaanalysis and the science of research synthesis. *Nature*, *555*(7695), 175–182. https://doi.org/10.1038/nature25753
- Gusenbauer, M. (2019). Google Scholar to overshadow them all? Comparing the sizes of 12 academic search engines and bibliographic databases. *Scientometrics*, 118(1), 177–214.
- Gusenbauer, M., & Haddaway, N. R. (2020). Which academic search systems are suitable for systematic reviews or meta-analyses? Evaluating retrieval qualities of Google Scholar, PubMed, and 26 other resources. *Research Synthesis Methods*, 11(2), 181–217.
- Haddaway, N. R., Bethel, A., Dicks, L. V., Koricheva, J., Macura, B., Petrokofsky, G., Pullin, A. S., Savilaakso, S., & Stewart, G. B. (2020). Eight problems with literature reviews and how to fix them. *Nature Ecology & Evolution*, 4(12), 1582–1589.
- Haddaway, N. R., Collins, A. M., Coughlin, D., & Kirk, S. (2015). The role of google scholar in evidence reviews and its applicability to grey literature searching. PLoS One, 10(9), 1–17. https://doi.org/10.1371/ journal.pone.0138237
- Halevi, G., Moed, H., & Bar-llan, J. (2017). Suitability of Google Scholar as a source of scientific information and as a source of data for scientific evaluation—Review of the literature. *Journal of Informetrics*, 11(3), 823–834. https://doi.org/10.1016/j.joi.2017.06.005
- Higgins, J., Thomas, J., Chandler, J., Cumpston, M., Li, T., Page, M., & Welch, V. (Eds.). (2019). Cochrane handbook for systematic reviews of intervention (2nd edn). Wiley. http://www.cochrane-handbook.org/
- Ioannidis, J. P. A. (2016). The mass production of redundant, misleading, and conflicted systematic reviews and meta-analyses. *Milbank Quarterly*, 94(3), 485–514. https://doi.org/10.1111/1468-0009.12210
- Jacsó, P. (2005). As we may search Comparison of major features of the Web of Science, Scopus, and Google Scholar citation-based and citation-enhanced databases. Current Science, 89(9), 1537-1547.

Investigation (supporting); Resources (supporting); Validation (supporting); Writing-review & editing (supporting). John Obrycki: Data curation (supporting); Investigation (supporting); Resources (supporting); Validation (supporting); Writing-review & editing (supporting). Olivia Reynolds: Data curation (supporting); Investigation (equal); Resources (supporting); Validation (supporting); Writingreview & editing (equal). Jenni A. Stockan: Data curation (supporting); Investigation (supporting); Resources (supporting); Validation (supporting); Writing-review & editing (supporting). Heather VanVolkenburg: Data curation (supporting); Investigation (supporting); Resources (supporting); Validation (supporting); Writingreview & editing (supporting). Jie Zhang: Data curation (supporting); Investigation (equal); Validation (supporting); Writing-review & editing (supporting). Wenwu Zhou: Data curation (supporting); Investigation (equal); Resources (supporting); Validation (supporting); Writing-review & editing (supporting). Minsheng You: Funding acquisition (lead); Project administration (equal); Resources (lead); Supervision (lead); Validation (equal); Writing-review & editing (lead).

DATA AVAILABILITY STATEMENT

All data are deposited in the Dryad Digital Repository (https://doi. org/10.5061/dryad.djh9w0w17). The computer script associated with this project is hosted on GitHub code repository (https://github.com/pozsgaig/search_location).

ORCID

Gábor Pozsgai https://orcid.org/0000-0002-2300-6558
Gábor L. Lövei https://orcid.org/0000-0002-6467-9812
Liette Vasseur https://orcid.org/0000-0001-7289-2675
Geoff Gurr https://orcid.org/0000-0001-5008-7966
Péter Batáry https://orcid.org/0000-0002-1017-6996
János Korponai https://orcid.org/0000-0003-0211-192X
Nick A. Littlewood https://orcid.org/0000-0003-0211-192X
Nick A. Littlewood https://orcid.org/0000-0003-4461-8833
Jian Liu https://orcid.org/0000-0002-8751-1422
Arnold Móra https://orcid.org/0000-0001-5878-8281
John Obrycki https://orcid.org/0000-0001-5575-4991
Jenni A. Stockan https://orcid.org/0000-0001-9900-9010
Heather VanVolkenburg https://orcid.
org/0000-0002-2316-0846
Jie Zhang https://orcid.org/0000-0001-7376-7710
Wenwu Zhou https://orcid.org/0000-0002-0727-8086

Minsheng You https://orcid.org/0000-0001-9042-6432

REFERENCES

- Beller, E., Clark, J., Tsafnat, G., Adams, C., Diehl, H., Lund, H., Ouzzani, M., Thayer, K., Thomas, J., Turner, T., Xia, J., Robinson, K., & Glasziou, P. (2018). Making progress with the automation of systematic reviews: Principles of the International Collaboration for the Automation of Systematic Reviews (ICASR). Systematic Reviews, 7(1), 1–7. https://doi.org/10.1186/s13643-018-0740-7
- Boeker, M., Vach, W., & Motschall, E. (2013). Google Scholar as replacement for systematic literature searches: Good relative recall and precision are not enough. *BMC Medical Research Methodology*, 13(1), 131. https://doi.org/10.1186/1471-2288-13-131

- http://muse.jhu.edu/content/crossref/journals/library_trends/v056/56.4.jacso.html
- Jacsó, P. (2008). Google Scholar revisited. *Online Information Review*, 32(1), 102-114. https://doi.org/10.1108/14684520810866010
- Keselman, H. J., Algina, J., Lix, L. M., Wilcox, R. R., & Deering, K. N. (2008). A generally robust approach for testing hypotheses and setting confidence intervals for effect sizes. *Psychological Methods*, 13(2), 110–129. https://doi.org/10.1037/1082-989X.13.2.110
- Landhuis, E. (2016). Scientific literature: Information overload. *Nature*, 535(7612), 457–458. https://doi.org/10.1038/nj7612-457a
- Larsen, P. O., & von Ins, M. (2010). The rate of growth in scientific publication and the decline in coverage provided by science citation index. *Scientometrics*, 84(3), 575–603. https://doi.org/10.1007/s11192-010-0202-z
- Liu, W. (2019). The data source of this study is Web of Science Core Collection? Not Enough. Scientometrics, 121(3), 1815–1824. https://doi.org/10.1007/s11192-019-03238-1
- Moher, D., Liberati, A., Tetzlaff, J., & Altman, D. G. (2009). Academia and clinic annals of internal medicine preferred reporting items for systematic reviews and meta-analyses: The PRISMA Statement. Annulas of Internal Medicine, 151(4), 264–269. https://doi. org/10.1371/journal.pmed1000097
- Noruzi, A. (2005). Google Scholar: The new generation of citation indexes. *Libri*, 55(4), 170–180. https://doi.org/10.1515/LIBR.2005.170
- Nuñez, M. A., & Amano, T. (2021). Monolingual searches can limit and bias results in global literature reviews. Nature Ecology & Evolution, 5(3), 264.
- Oksanen, J., Blanchet, F. G., Kindt, R., Legendre, P., O'Hara, R. G., Simpson, G. L., Solymos, P., Stevens, M. H. H., & Wagner, H. (2010). vegan: Community ecology package. Version 2.5. https://cran.r-project.org/package=vegan
- Orduna-Malea, E., Ayllón, J. M., Martín-Martín, A., & Delgado López-Cózar, E. (2015). Methods for estimating the size of Google Scholar. Scientometrics, 104(3), 931–949. https://doi.org/10.1007/s1119 2-015-1614-6
- Pain, E. (2017). How to keep up with the scientific literature. *Science*. https://doi.org/10.1126/science.caredit.a1600159

- Pullin, A. S., & Stewart, G. B. (2006). Guidelines for systematic review in conservation and environmental management. *Conservation Biology*, 20(6), 1647–1656. https://doi.org/10.1111/j.1523-1739.2006.00485.x
- R Core Team (2012). R: A language and environment for statistical computing. R Foundation for Statistical Computing.
- Rethlefsen, M. L., Kirtley, S., Waffenschmidt, S., Ayala, A. P., Moher, D., Page, M. J., & Koffel, J. B. (2021). PRISMA-S: An extension to the PRISMA statement for reporting literature searches in systematic reviews. *Systematic Reviews*, 10(1), 39. https://doi.org/10.1186/s13643-020-01542-z
- Shotton, D. (2018). Funders should mandate open citations. *Nature*, 553(7687). 129. https://doi.org/10.1038/d41586-018-00104-7
- van Dijck, J. (2010). Search engines and the production of academic knowledge. *International Journal of Cultural Studies*, 13(6), 574–592. https://doi.org/10.1177/1367877910376582
- Villacorta, P. J. (2018). welchADF: Welch-James Statistic for robust hypothesis testing under heterocedasticity and non-normality. Retrieved from https://cran.r-project.org/package=welchADF

SUPPORTING INFORMATION

Additional supporting information may be found in the online version of the article at the publisher's website.

How to cite this article: Pozsgai, G., Lövei, G. L., Vasseur, L., Gurr, G., Batáry, P., Korponai, J., Littlewood, N. A., Liu, J., Móra, A., Obrycki, J., Reynolds, O., Stockan, J. A., VanVolkenburg, H., Zhang, J., Zhou, W., & You, M. (2021). Irreproducibility in searches of scientific literature: A comparative analysis. *Ecology and Evolution*, 11, 14658–14668. https://doi.org/10.1002/ece3.8154