University of Kentucky

UKnowledge

Power and Energy Institute of Kentucky **Presentations**

Power and Energy Institute of Kentucky

7-2021

Co-Simulation of Electric Power Distribution and Buildings with **EnergyPlus and OpenDSS**

Evan S. Jones University of Kentucky, SEvanJones@uky.edu

Dan M. Ionel University of Kentucky, dan.ionel@uky.edu

Follow this and additional works at: https://uknowledge.uky.edu/peik_present



Part of the Power and Energy Commons

Right click to open a feedback form in a new tab to let us know how this document benefits you.

Repository Citation

Jones, Evan S. and Ionel, Dan M., "Co-Simulation of Electric Power Distribution and Buildings with EnergyPlus and OpenDSS" (2021). Power and Energy Institute of Kentucky Presentations. 2. https://uknowledge.uky.edu/peik_present/2

This Presentation is brought to you for free and open access by the Power and Energy Institute of Kentucky at UKnowledge. It has been accepted for inclusion in Power and Energy Institute of Kentucky Presentations by an authorized administrator of UKnowledge. For more information, please contact UKnowledge@lsv.uky.edu.



Co-simulation of Electric Power Distribution and Buildings with EnergyPlus and OpenDSS

Evan S. Jones, Student Member IEEE, and Dan M. Ionel, FIEEE



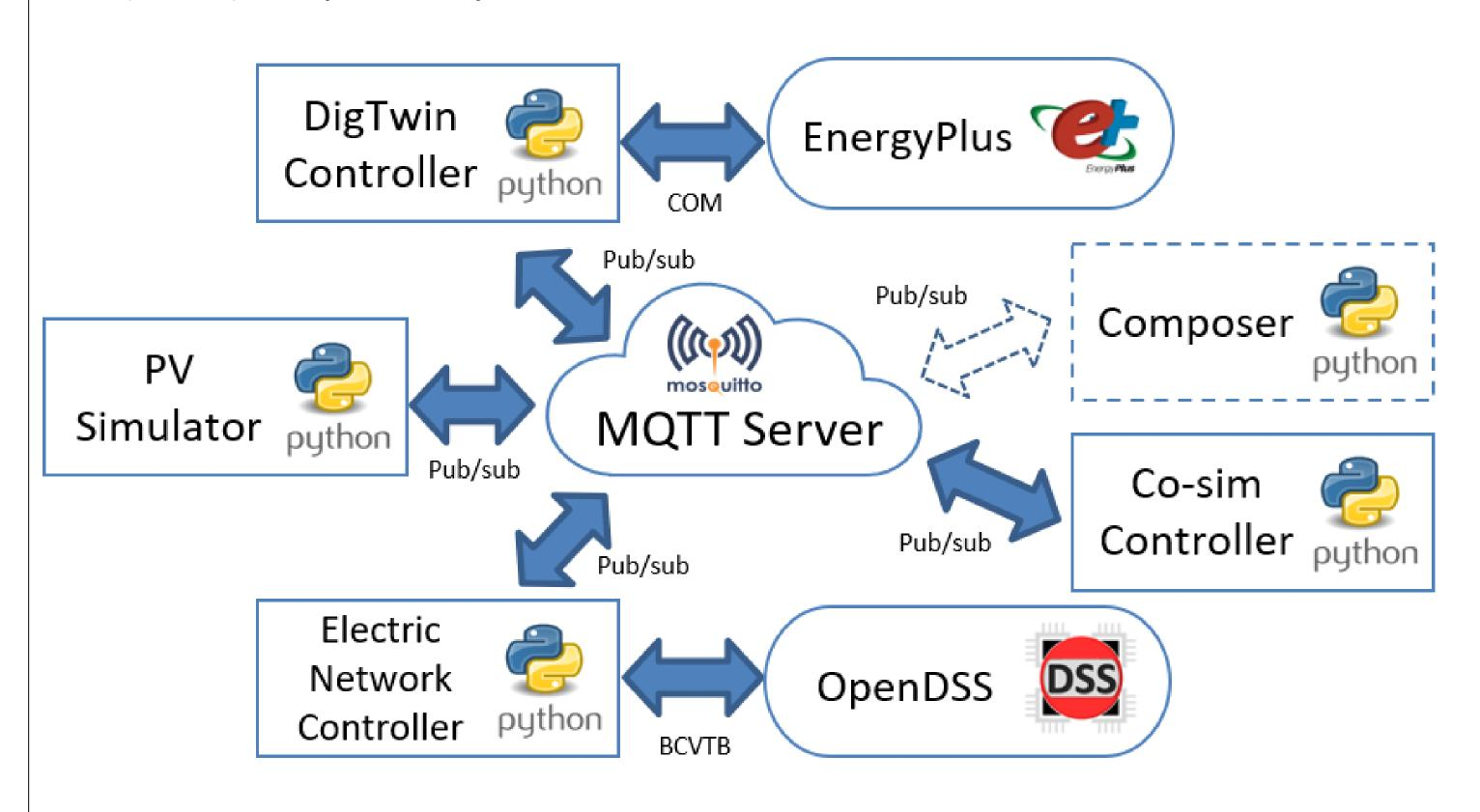
2021 IEEE PES General Meeting Poster Session

Problem Formulation

- Need for accurate load modeling that incorporates human comfort into community-level demand response (DR) studies
- Achievable through co-simulation of advanced digital twins for buildings with EnergyPlus and distribution systems with OpenDSS.

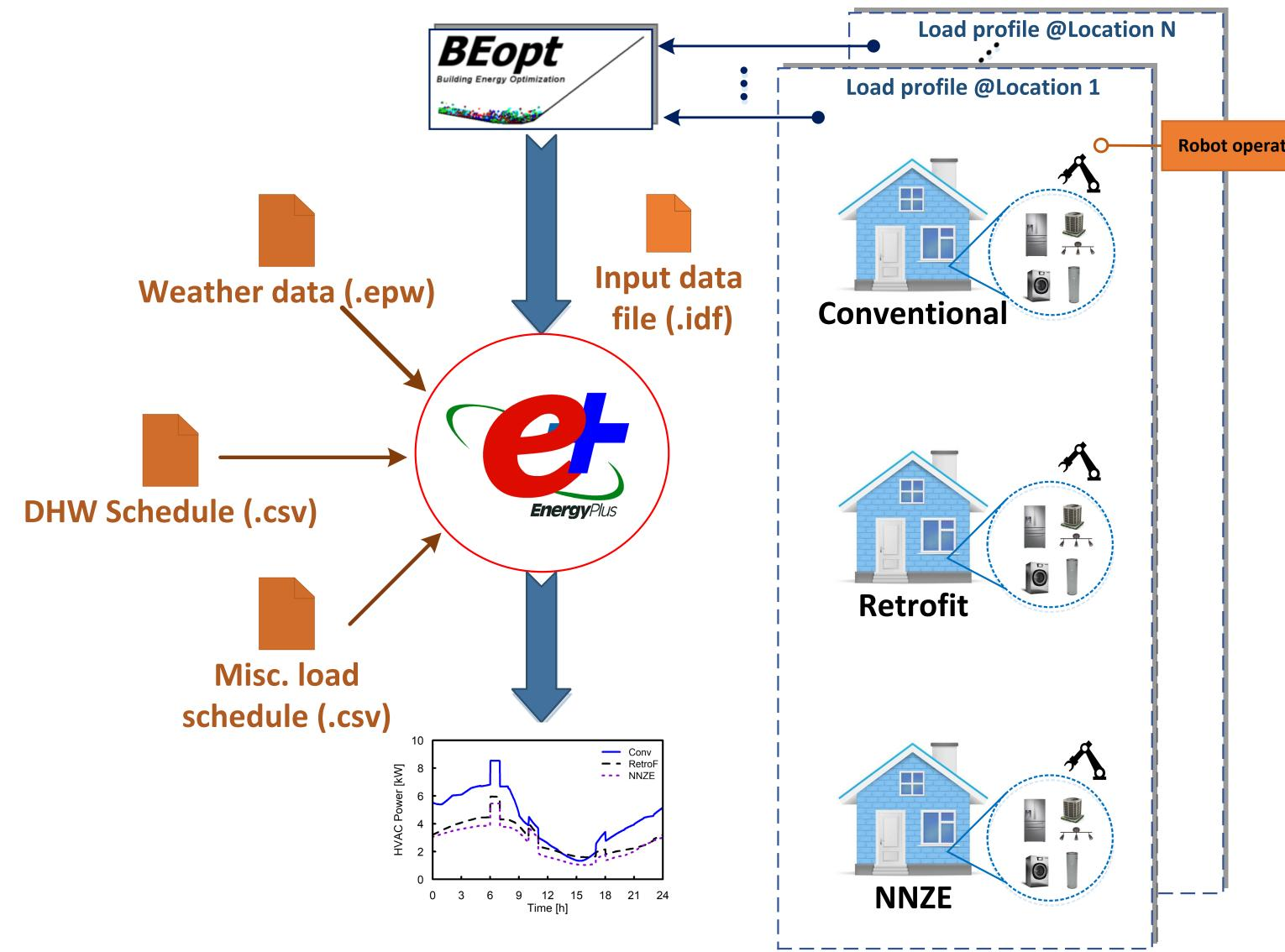
Co-simulation Framework

- Major software components include EnergyPlus, OpenDSS, and Message Queuing Telemetry Transport (MQTT) server
- **EnergyPlus** is the DOE's flagship whole building energy simulation engine, and it includes distributed energy resources (DERs) such as **DHW Schedule (.csv)** HVAC and water heater appliance systems
- **OpenDSS** is an electric power distribution system simulator designed by EPRI to support DER grid integration
- MQTT enables data exchange and asynchronous simulation in a publish/subscribe manner
- Other stand-alone DER simulators may also be incorporated, such as the solar photovoltaic (PV) simulator utilized in the case studies
- EnergyPlus and OpenDSS communicate with Python via Building Controls Virtual Test Bed (BCVTB) and Component Object Model (COM), respectively.



Composer Module

- Being developed to create representative aggregated load profiles of communities by utilizing a distribution method and different residential load types, such as the simulated profiles from the three digital twins
- Minimizes required EnergyPlus simulations when adding groups of residential or community loads to a distribution system
- Since energy use for a total house load is dependent upon building materials and techniques as well as weather, the number of required EnergyPlus simulations is determined by the composer as the product of the number of house types and bus locations.



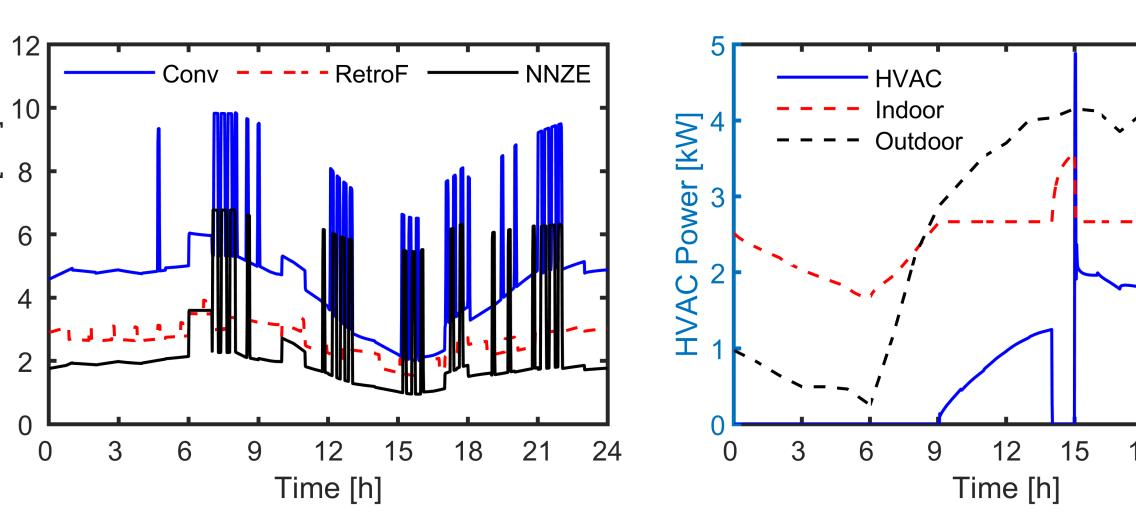
Residential Digital Twins

 Three residential digital twins were developed to represent different building energy profiles: conventional, retrofit, and near net-zero-energy

 BEopt, an NREL-developed software, was utilized to create the base input data files (idf) for the EnergyPlus digital twins

 Based on three neighboring houses, in which human habitation was physically simulated by employing appliance scheduling resources from the DOE Building America Program

• Calibrated with experimentally-collected energy use and weather.



Demand Response Considering Human Comfort

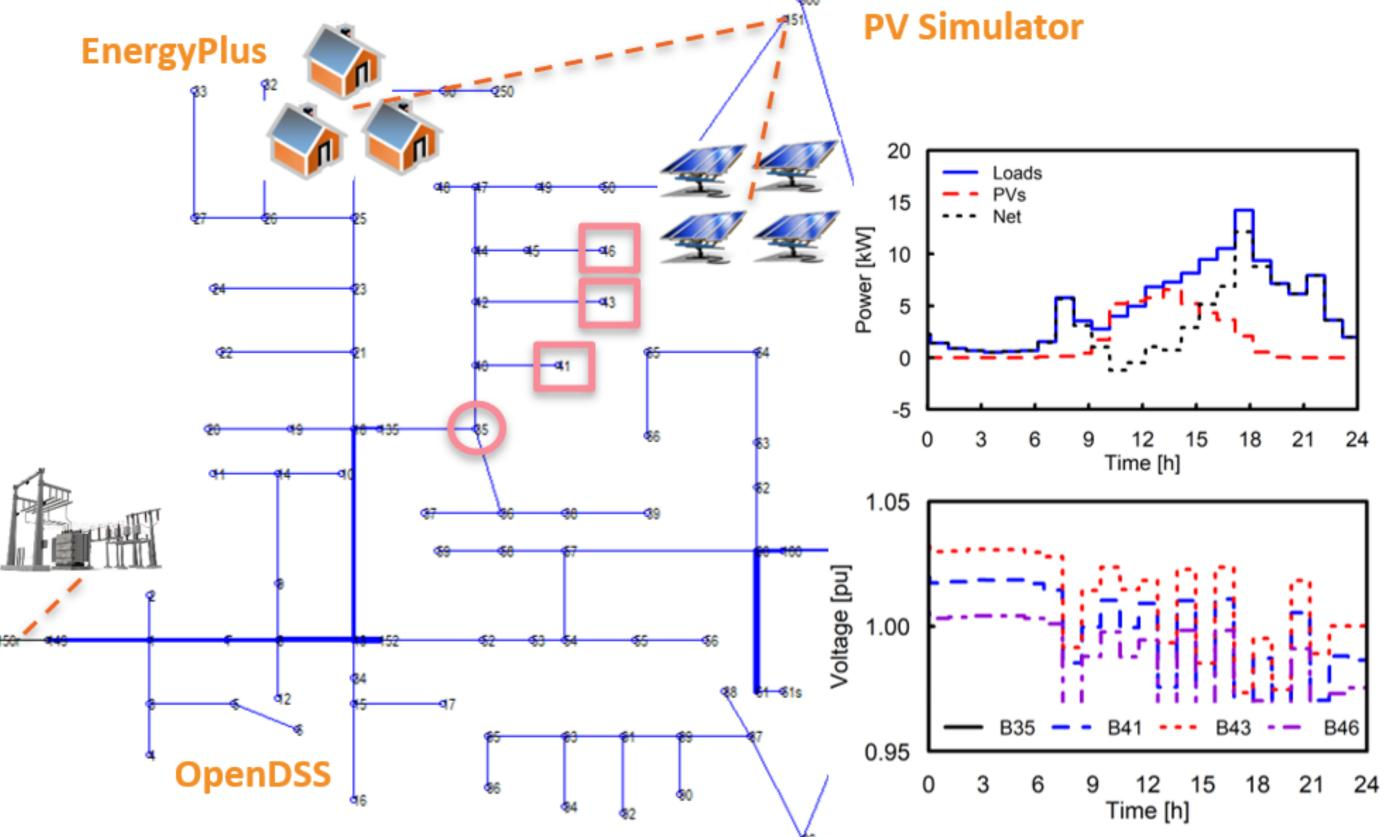
- EnergyPlus enables the consideration of human comfort when enacting DR schemes by providing indoor temperature, humidity, and other comfort metrics
- Example DR provide in which the HVAC is turned off at 2-3pm.

Case Study - Multiple Buildings

- IEEE 123 bus distribution system with added building loads at 4 different buses
- Residential-level study with one of each house type and PV systems added to bus 151
- Early version of composer used to add around 120-140 houses to each of the other 3 buses with different house type combinations

	Bus	Conv	RetroF	NNZE
	151	1	1	1
	46	60	40	20
	43	20	40	60
S	41	60	20	60

Although 383 buildings were added to the distribution system, only 12 EnergyPlus simulations were required.



Conclusions

- Co-simulation of residential digital twins and electric power distribution systems is achieved through the proposed framework, which employs EnergyPlus and OpenDSS
- Simulates hundreds of buildings in a distribution system based on far fewer EnergyPlus simulations, which significantly reduces computation requirements
- Provides human comfort metrics considering weather effects.

Future and Ongoing Work

- Further developments of the composer to enable the creation of representative aggregated load profiles with a distribution method and set of residential load types
- Additional electric vehicle (EV) and residential energy storage system (RESS) modules.

Acknowledgement

The support of the U. S. Department of Education, through a GAANN Fellowship, the U. S. Department of Energy, and the Tennessee Valley Authority is gratefully acknowledged.